

AdvancedLive

Overview



What is AdvancedLive?

AdvancedLive is a digital visualisation of your physical fire system that lets you monitor and control your fire panel and devices online – wherever you are, whenever you want via computer, tablet or mobile.

Information from your fire system is securely stored in the Cloud which you can easily view, manage and control in AdvancedLive.

AdvancedLive displays all the information you need to check the status of your fire system and instantly notifies you of incidents needing your attention.

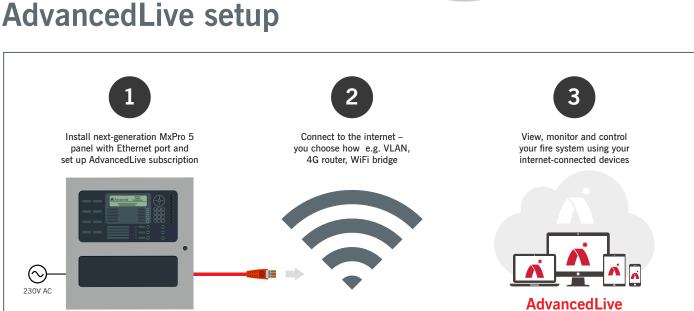
It lets you carry out essential fire system tasks without you needing to be at the panel, and provides device history for easy proof of compliance and complete fire safety peace of mind.

Instant benefits

Setting up AdvancedLive on your Advanced fire system is fast, fuss free and brings you instant benefits.

Fast response to fire system events Reduced Faster, more effective service false alarm visits disruption Easy access to Quick, easy data to predict proof of and avoid fire compliance system issues Peace of mind that people and property

> are protected from fire



How AdvancedLive will help you

Access and security: Gain quick, easy access to your fire system



Closely follow fire incident developments and make safer, informed decisions on the go

Live monitoring:



- from any browser-enabled device, using your personal login Easily invite new users, revoke access, view user status and set permissions – for complete control of who does
- what on the system Flexible login methods give you fast, secure access without the need to remember yet another password!
- Automatic link timeout for added security Individual logins let you track individual actions taken
- on AdvancedLive all stored in a comprehensive log Easily access all your sites in one place – as a list
- A clear, intuitive dashboard shows device status and duration of isolations/enablements

up on your fire system)



Clear colour coding for easy identification of panels, devices and status

Choice of map or list view to suit your needs and budget

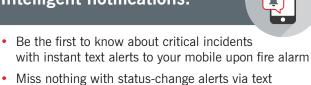
- Maximum response time thanks to a clear view of first and second-stage investigation countdown (where set
- storey buildings for quick identification of areas needing your attention

Easy to view and navigate different floors of multi-

Be the first to know about critical incidents

Intelligent notifications:

or on a map - with 'portfolio' view



See past fire system events in report view for analysis of your devices and incidents whenever

Reports:



- message during incidents quickly see first and subsequent detections, investigation delay start and end points and reset actions
- Customise notification types and how you receive them to suit your needs Related notifications are grouped together, and
- successfully resolved events are automatically moved to the event log
- **Clear device information:**
- you need them Use the filter options to view specific incident types



last 30 minutes, 12 or 24 hours, or 7 days. For specific periods, use the custom option · Easily and securely share fire system reports

including fire, pre-alarms, tests, faults etc.

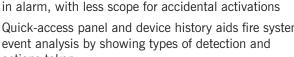
Choose from preset time filters including:

Enjoy quicker, easier testing of devices in alarm, with less scope for accidental activations Quick-access panel and device history aids fire system

actions taken

sounders and beacons

date for faulty devices



· View zone and device location and status, colour coded to flag Fire, Fault, Isolation and OK Real-time updates, without refreshing your browser

Floor plans (optional):



- See device information including type, state, zone, loop, address, real-time measurement changes and key dates e.g. last tested, isolated etc.
- Get the complete history of each device on your fire Clearly see the relationship between devices such as

Avoid unwanted alarms by remotely isolating devices

- before resetting the system at the panel · Easily log device isolation notes to record your device history such as service status or an estimated repair
- trail of the devices on your fire system

 Quickly isolate all devices within a building zone and record the reason in the isolation notes for a full audit Easily plot new and unmapped devices by dragging them to the required position

Click to select individual device details

Hover over device symbols to reveal additional information about them

Easily identify paired output device elements – one

symbol represents all inputs and outputs in an I-O unit

Easy pinch-to-zoom map view with full screen option

- and clicking reveals how it's made up e.g. sounder/ beacon, optical smoke detector etc.

Your annual

subscription is simply

Designed around you

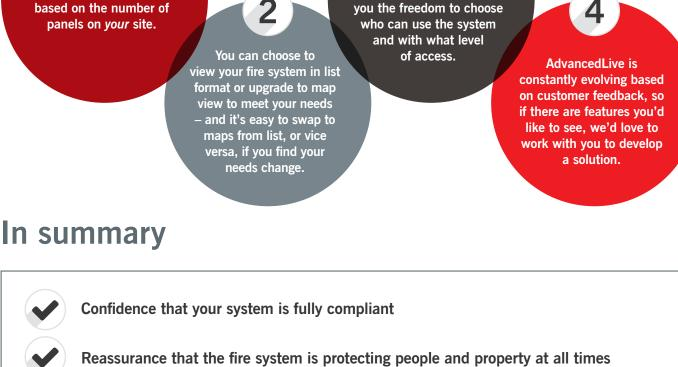
different needs and preferences. So, we've made AdvancedLive flexible in four ways:

There are no user or

licence limits to your

subscription, giving

We understand that no two sites or fire systems are the same and all fire system users have







of issues

of compliance

respond, ensure safety and avoid false alarms/evacuations

Immediate fire event alerts via text message, giving you maximum time to evaluate,

Shared access between end users and service providers for fast, efficient resolution



Device history, system status data and testing log at your fingertips for easy proof

Call **0345 894 7000** or email **enquiries@advancedco.com**